#### **Doma Title Insurance Rate Calculator Step Guide**

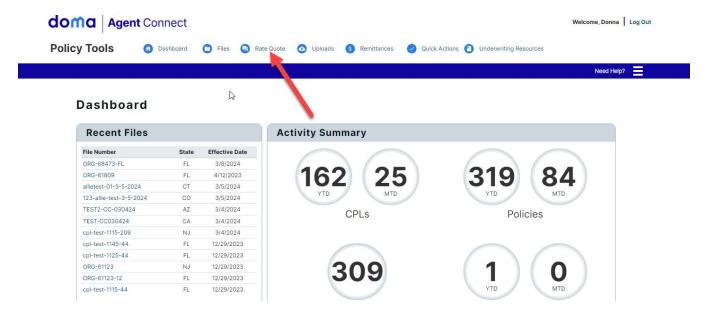
Doma has enhanced the rate calculator for Rate Quote and Create a Jacket workflows!

- **Dynamic Data Input Boxes**: When a rate calculation requires an input value, the input box will appear automatically after selecting the rate code. This includes input fields such as "Prior Policy Amount" and "Unpaid Principal Balance".
- Visual Clarity: All required fields (including data input boxes) will be highlighted in red.

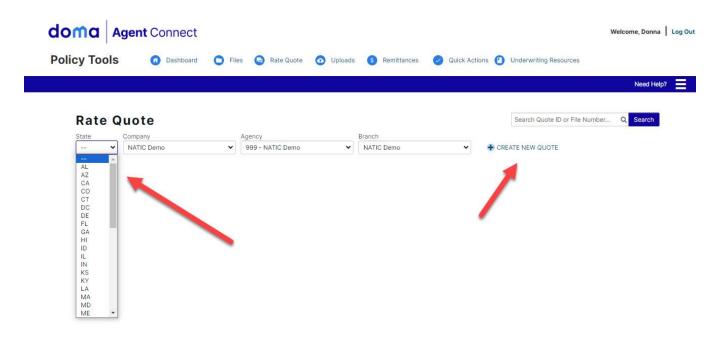
See an example of the updates below with a FL Reissue policy rate quote calculation.

<u>Please note: the same workflow will be applied when creating a jacket in Agent Connect Policy Tools.</u>

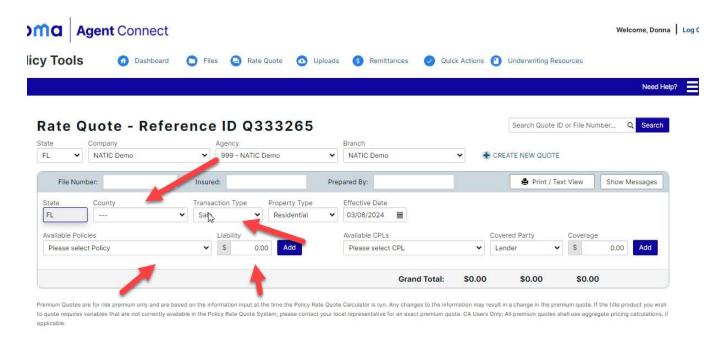
Step 1: From your Agent Connect Policy Tools dashboard page, select the "Rate Quote" tab.



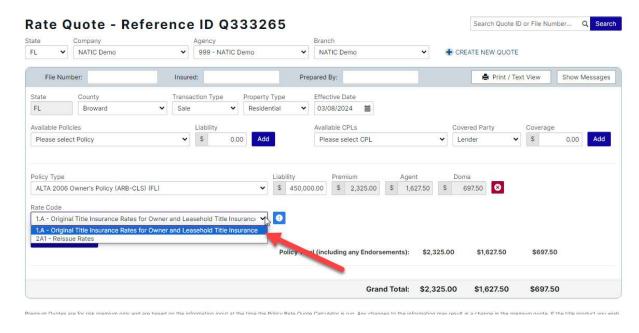
Step 2: Select the transaction State, Agency/Office and Branch and click "Create New Quote".



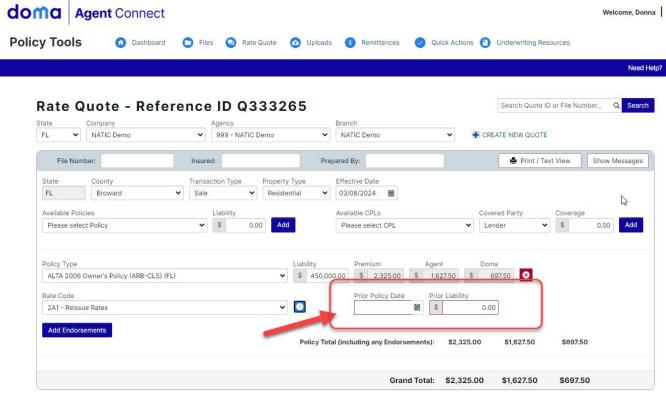
<u>Step 3</u>: Select the County, Transaction Type, and Property Type. Enter the Effective Date. Select the policy from the "Available Policies" dropdown list. Enter the Liability Amount and click "Add".



<u>Step 4</u>: Select the appropriate rate code from the "Rate Code" drop down. For this Reissue policy example, select the Reissue rate code (note: it could be named differently depending on the state).

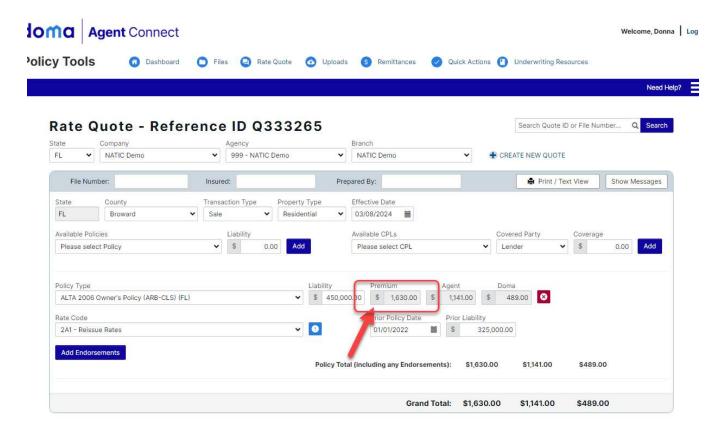


<u>Step 5</u>: If data entry is required to complete the rate calculation, these input boxes will now be displayed. For this FL Reissue example, two data input fields will display and be outlined in red to indicate that they are required. Enter the necessary data (the Prior Policy Date and Liability Amount).



Premium Quotes are for risk premium only and are based on the information input at the time the Policy Rate Quote Calculator is run. Any changes to the information may result in a change in the premium quote. If the title product you wish

Step 6: The Premium calculation will update to reflect reissue rate calculated amount.



For further questions, please reach out to <a href="mailto:SOSTeam@doma.com">SOSTeam@doma.com</a> for additional support.